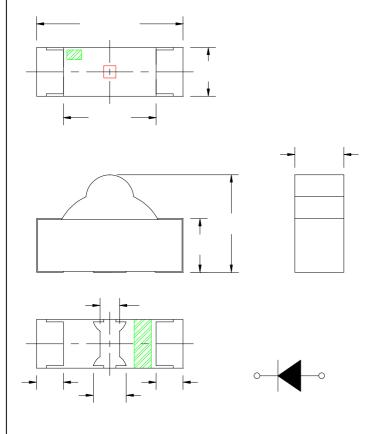


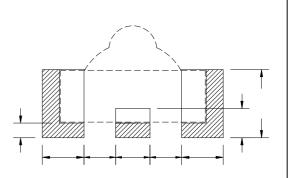


Features

Pb free product—RoHS compliant Low power consumption, High efficiency Reliable and rugged Long life – solid state reliability Good spectral matching to Si photo detector

Package Dimension





Part NO.	Chip Material	Lens Color
SL-T3010IRC020-L200	AlGaAs	Water Clear

Notes:

- 1. All dimensions are in millimeters.
- 2. Tolerance is 0.10mm unless otherwise noted.
- 3. Specifications are subject to change without notice.

Part No.	SL-T3010IRC020-L200	Page	2 of 9
----------	---------------------	------	--------

LIGHT ELECTRONICS CO., LTD.



Part No.	SL-T3010IRC020-L200	Page	3 of 9
----------	---------------------	------	--------




LIGHT ELECTRONICS CO., LTD.



Radiant Intensity Bin Code (I_F=20mA)

BIN CODE	Min. (mW/sr)	Max. (mW/sr)
1	0.8	1.0
2	1.0	1.2
3	1.2	1.44
4	1.44	1.73
5	1.73	2.08

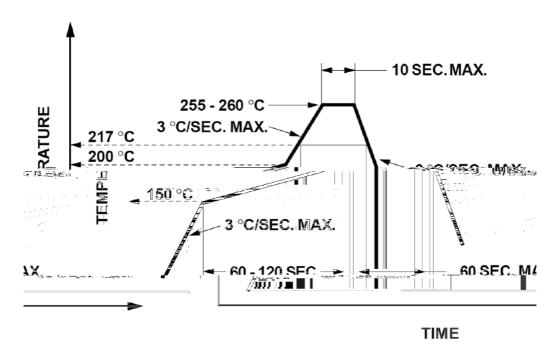
NOTE: The Ie guarantee should be added $\pm 15\%$ tolerance.







Suggest IR Reflow Condition For Lead Free



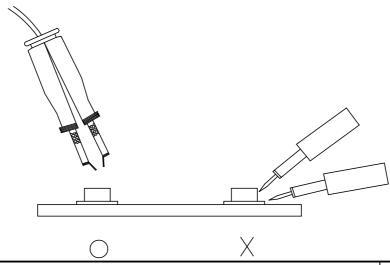
- 1. Reflow soldering should not be done more than two times.
- 2. When soldering, do not put stress on the LEDs during heating.

Soldering iron

- 1. When hand soldering, the temperature of the iron must less than 350 for 3 seconds.
- 2. The hand solder should be done only once.

Repairing

Repair should not be done after the LEDs have been soldered. When repairing is unavoidable, a double-head soldering iron should be used (as below figure). It should be confirmed beforehand whether the characteristics of LEDs will or will not be damaged by repairing.



Part No. | SL-T3010IRC020-L200 | Page | 9 of 9