



SL-T3020IRC050-L268-U **DATA SHEET**

 SPEC. NO.
 : SZ23011001

 DATE
 : 2023/01/10

 REV.
 : A/0

Approved By: Checked By: Prepared By:

Part No.	SL-T3020IRC050-L268-U	Page	1 of 9
----------	-----------------------	------	--------



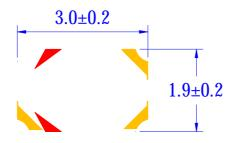


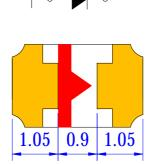
Features

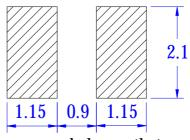
Pb free product—RoHS compliant Low power consumption, High efficiency Reliable and rugged Long life – solid state reliability

Radiant angle: 65°/12°

Package Dimension







Recommended stencil size

Part NO.	Lens Color	Source Color
SL-T3020IRC050-L268-U	Water Clear	Infrared

Notes:

- 1. All dimensions are in millimeters.
- 2. Tolerance is ± 0.10 mm unless otherwise noted.

Part No.	SL-T3020IRC050-L268-U	Page	2 of 9
----------	-----------------------	------	--------



LIGHT ELECTRONICS CO., LTD.



Absolute Maximum Ratings at Ta=25

Parameter	MAX.	Unit
Power Dissipation	180	mW
Continuous Forward Current	100	mA
Peak Forward Current*2	1000	mA
Reverse Voltage	5	V
Electrostatic Discharge (HBM)*3 4000		V
Moisture Sensitivity Level*1	4	
Operating Temperature	-40 to +85	
Storage Temperature	-40 to + 100	
IR Reflow Temperature	260 for 10 Seconds MAX.	

1. Storage and operating:

- (1). Storage requirements before vacuum bag opened: Temperature<30 , Humidity<65%RH;
- (2). Check air leakage and vacuum bag damage before opened. If there is any issue found, check the humidity indicator card immediately after bag opened:
 - a. If color changes on "10% circle" of the humidity indicator card only and not the circles of 20% and above, components can be used without additional handling;
 - b. If color changes on both 10% and 20% circles but not the circles of 30% and above, components must be dehumidified according to the conditions of bullet (5);
 - c. If color changes on 10%, 20%, and 30% circle or above, the product should be returned to the supplier for high temperature dehumidification;
- (3). After bag opened, manual soldering or reflow process must follow the following requirements:
 - a. Complete soldering / reflow within 72 hours;
 - b. Requirements of working environment: Temperature<30 , Humidity<60%RH;
- (4). If the working condition is outside (3)a requirement, the components must be dehumidified according to the conditions of bullet (5);
- (5). Low temperature dehumidification: temperature 60 ± 5 , at least 24 hours;
- (6). Shelf life: 180 days. If it's over 180 days from the production date on the package label, the components must be dehumidified according to the condition of bullet (5). If customer is unable to dehumidify, return components to LIGHT for dehumidification.

2. Peak Forward Current:

Condition for is IFP pulse: Pulse Width 100 us and duty 1%.

3. Caution in ESD:

Static Electricity and surge damages the LED. It is recommend to use a wrist band or anti-electrostatic glove when handling the LED. All devices, equipment and machinery must be properly grounded.

Part No.	SL-T3020IRC050-L268-U	Page	3 of 9
----------	-----------------------	------	--------



LIG	LIGHT ELECTRONICS CO., LTD.		
Part No.	SL-T3020IRC050-L268-U	Page	5 of 9 LG-QR-R009-01
			70 6W W002-01





Radiant Intensity Bin Code (IF=50mA)

BIN CODE	Min. (mW/sr)	Max. (mW/sr)
35	44	53
36	53	64
37	64	77

NOTE: The Ie guarantee should be added $\pm 15\%$ tolerance.

Part No.	SL-T3020IRC050-L268-U	Page	6 of 9
----------	-----------------------	------	--------





LIGUI	LIGHT ELECTRONICS CO., LTD.	
Carrier Tape Spe	ecifications (Loaded Quantity: 5000pcs/reel)	
Note: Tolorongo unlos	s mentioned is ± 0.1 mm; Unit = mm	
Note: Tolerance unless	s mentioned is ±0.11mm, Omt – mm	
Moisture Resista	ant Packaging	

Part No. SL-T3020IRC050-L268-U

Page

 $8 \text{ of } \overline{9}$

